

Lutron's Most Popular Dimmer is Now Smart

Introducing the Diva smart dimmer and the Claro smart switch - a new look for the Caséta family



Intuitive design that offers simplicity, style, and control

- · Additional designer style to coordinate with your customers' existing paddle switches
- · Signature Diva and Claro lighting controls with built-in smart technology
- Easy-to-install with wired and wireless 3-way options
- · Works with existing Caséta smart lighting controls

The Caséta advantage - comfort, control, and peace of mind

- · Customized schedules allow customers to always come back to a well-lit home
- · Personalized scene control to set the mood for any occasion
- Multiple points of control from virtually anywhere remote, app, switch, or voice

Most connected - works with more smart-home devices than any other smart lighting brand





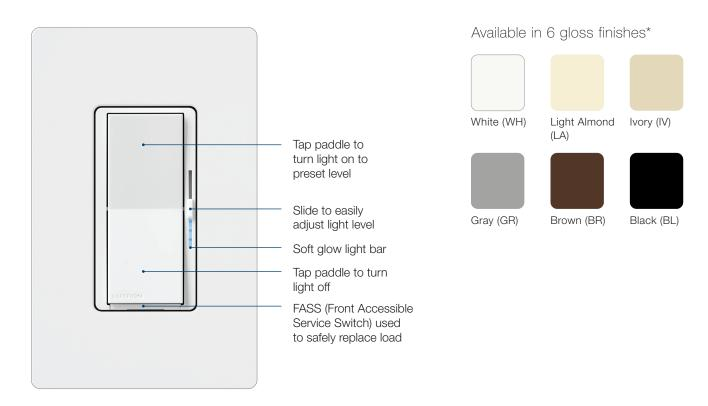








Diva Smart Dimmer



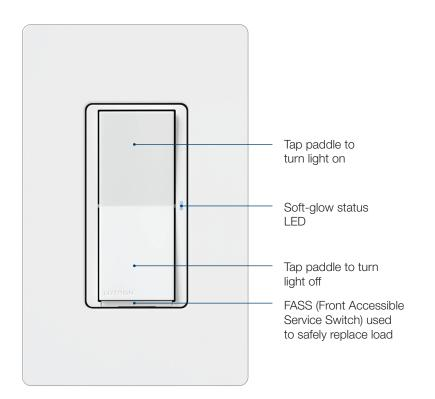
- Simple intuitive design that matches existing paddle switches
- Easy precise dimming with soft-glow light bar
- Works with existing wiring (no neutral required)
- Flexible 3-way/multi-location control capability with wired and wireless options
- Key applications: kitchen, living room, dining room and bedroom



Unlock smart capabilities
Diva smart dimmer starter kit
including the smart hub, Pico
remote, faceplate and mount
DVRF-BDG-1D
\$168 USD


Model number List price Load ratings Control type DVRF-6L-XX* \$88.00 USD \$110.00 CAD LED 150W Inc/Hal 600W Single pole 3-way with mechanical switch Multi-location with Claro smart accessory switch (DVRF-AS-XX) or Pico remotes

Claro Smart Switch





- Simple intuitive design that matches existing paddle switches
- Provides on/off control of lights or fans
- Neutral wire required
- Flexible 3-way/multi-location control capability with wired and wireless options
- Key applications: front porch, back patio, driveway and garage



Model number	List price	Load ratings	Control type
DVRF-5NS-XX*	\$88.00 USD \$110.00 CAD	LED 5A Inc/Hal/ELV 600W	Single pole 3-way with mechanical switch
*XX denotes color suffix (at right)		Fan 3A	Multi-location with Claro smart accessory switch (DVRF-AS-XX) or Pico remotes



Save time and money

Add a second switch almost anywhere

Skip cutting the wall and pulling wires to give your customers a second switch where one doesn't exist. Use a wireless solution instead. It's a simple and easy way to add a switch to a stairway, hallway, or wherever your customer needs.



Mount a Pico remote for wireless 3-way control in just 3 steps:

Step 1



Replace existing switch with the wired smart dimmer.

Pico remote sold separately.

Step 2



Connect the wireless Pico smart remote to the wired smart dimmer. Step 3



Mount the Pico smart remote and wallplate to the wall, so that it looks and works like a switch.



